



Luxury MOTEL solves noise problem by changing to

BELL & GOSSETT UNIVERSAL PUMPS



The seven-acre, landscaped patio of HiscoyHouse includes a sciencing pool, children's playpound, golf puting area and a miniature rollovad. Year 'raund air condiioning is provided by a central circulated water system. MECHANICAL CONTEACTOR:



HIGHLIGHTS OF BAG UNIVERSAL PUMP DESIGN

Non-overloading motor--constructed, selected and stamped for extra quiré operation & Sievre Bearings, all lubricated, in both pump and motor & Motors type mounted, suspended in rubber Spring-type quiet coupler & Oversized special alloy steel shoft with integral collar which absorbs thrust & Removable bearing frame--so need to break pipe

movable bearing frame—no need to break pipe connections or remove motor • "Remite" Mechanical Seal, diamond hord, prevents water leakage • Hydrovlically balanced impeller



HiwayHouse, fabulous 250-room motor hotel at Phoenix, Arizona, was planned and built by Del E. Webb Construction Co. with the comfort and convenience of guests as the only consideration. Among its features is a circulated water heating and cooling system, which required corrective measures because of noise.

The mechanical contractor describes the cause and the remedy as follows:

"A conventional type of pump was originally used in the air conditioning system. When the system was turned on, a motor hum and water noise was transmitted through the units in the motel rooms. The room units with their copper coils and radiator fins acted as sounding boards, particularly at night when fans were off.

"To correct this problem we replaced the conventional pumps with Bell & Gossett Universal Pumps properly sized for the job. This completely eliminated transmission of noise and there is now 100% quiet operation in all rooms of the motel.

"In general, it has been our experience that B&G Universal Pumps for this type of operation are far superior to any other type of pump and we recommend them highly."




AIR CONDITIONING . HEATING . VENTILATING

ARCHITECT

POST OFFICE BOX 904 PHOENIX, ARIZONA

1423 N. Third Ave., Phone Alpine 2-4318

CENTRAL ARIZONA CHAPT



CHAPTER OFFICERS

	SOUTHERN ARIZONA CHAPTER	
Javid Sholder President 1630 E. Camelback Rd., Phoenix A. John Brenner Vice-President Immie R. Nunn Secretary P. O. Box 904, Phoenix Secretary P. O. Box 904, Phoenix Treasurer ames W. Elmore Director Aph Haver Director Martin Ray Young, Jr. Director	Santry Clay Fuller 2566 North Campbell, Tucson Edward H. Nelson Vice David S. Swanson Vice David S. Swanson Robert J. Ambrose D. Burr DuBois Eleazar D. Herreras Emerson C. Scholer	President President Secretary Treasurer Director

IN THIS ISSUE

Subscriptions: \$4 a year Per copy: 40 cents

May, 1958 Volumne 1, No. 9

COVER DESIGN Kirby Lockard, office of Scholer & Fuller, suggests "another dimension - something

going on sening me renering		
THE PRESIDENTS' PAGE Guest columns by D. Burr DuBois and James W. Elmore		
PERSPECTIVE The editor speaks of the art and artists of San Xavier Mission	Page	
CENTRAL CHAPTER HONOR AWARDS	Page	7
CHAPTER NEWS	Page	9
	Page	11
NEW PRODUCTS Wood and aluminum joined for railings	Page	
NECROLOGY Edmon Jacques passes		
THIRTY YEARS A DRAFTSMAN Some more levity from Florida	Page	13
	Page	14
TUCSON'S TREASURE By Henry O. Jaastad, AIA, former Mayor of Tucson	Page	16
MISSION SAN XAVIER DEL BAC A word and pictorial description of "The White Dove of Arizona." Section designed by William Wilde, ALA	Page	
THE ARCHITECTURE OF SAN XAVIER By Rev. Celestine Chinn, O.F.M.	Page	25
THE PHOTOGRAPHS Picture credits	Page	
CRITIQUE A landscape architect discusses cover designs; also chaos in our cities		
	Page	25
PROBLEMS OF RESTORATION By E. D. Herreras, AIA. The story of how a beautiful mission was saved		
from deterioration.	Pages 27-	37
BOOKS FOR PROFESSIONALS	Page	38
Signed articles reflect the views of the authors and do not necessarily represent the official position of the Arizona Society or the Central or Southern Arizona Chapters, AIA.		

IN COMING ISSUES: Church Architecture in Arizona; Swimming Pools

Advertisers' Index

ARIZONA LATH AND PLASTER INSTITUTE	13	INTERNATIONAL METAL PRODUCTS CO. Arctic Circle coolers	40
ARIZONA PORTLAND CEMENT COMPANY	11	KAISER GYPSUM COMPANY Fix-Tex acoustical tiles	15
ARIZONA STRUCTURAL CLAY PRODUCTS ASS'N	10	LAING-GARRETT Modernfold doors	8
ARIZONA TESTING LABORATORIES	11	MULCAHY LUMBER COMPANY Fenestra	28
BAKER-THOMAS CO. Marlite nanels	34	NELSON-HOLLAND Builder's Hardware	13
BELLEVUE METAL PRODUCTS CO. Sliding doors	28	O'MALLEY'S BUILDING MATERIALS Builder's hardware	30
WM. BENNDORF COMPANY Lighting	37	PHOENIX ROOFING & SUPPLY CO. Acousti-Celotex	30
BRANDOM KITCHENS	32	PIONEER PAINT AND VARNISH CO.	29
CARNS-HOAGLUND CO. Bell & Gossett pumps	2	PITTSBURGH PLATE GLASS COMANY	6
CONCRETE PRODUCTS COMPANY Featherlite block	20	REGISTRAR OF CONTRACTORS Regulations on "Workmanship"	31
CONTINENTAL MANFACTURING CO. Air conditioning	26	RINEHART & HARRIS KITCHENS St. Charles kitchens	11
DIER-O PAINTS & CHEMICALS, LTD.	14	ROBINSON BRICK & TILE CO.	6
ENGINEERS TESTING LABORATORIES	30	SAN XAVIER MATERIALS, INC. Blocks	26
ENTZ.WHITE INHARD & CORATORIES		SULLIVAN MANUFACTURING CO. Ornamental iron	10
ENTZ-WHITE LUMBER & SUPPLY, INC. Yele locks	33	SUERLITE Bricks and blocks	36
JAY E. FULLER SUPPLY CO Burnt adobe	35	SUPERIOR PRESTRESSED CONCRETE	12
GLADDING, McBEAN & CO. Hermosa tile	6 18 1 1 1 A	UNION GYPSUM CO. Plaster lath and wallboard	32
GLEN MAR DOOR MANUFACTURING CO.	34	UNION GYPSUM CO. Platter tain and wallboard	33
HASKELL-THOMAS, INC. Apco window wall	39	VENT-A-HOOD OF ARIZONA Ranges, ventilators	

May, 1958



"USE SQUARE-EDGE: ANOTHER HIDDEN SECRET FOR THE BEST TILE INSTALLATION"

This is a plus important to YOU as an architect. When you specify HERMOSA glazed ceramic TILE, you know the job will be FLUSH tile-to-tile ... assuring a smooth. elegant appearance without grout variations Your client gets the kind of installation you planned...one you can depend on for client satisfaction ... a showcase for the future Square-Edge Design is a real PLUS just one of the six major reasons you'll be happier with Hermosa. For commercial or residential, specify genuine -

HERMOSA glazed ceramic TILE a product of GLADDING, MCBEAN & CO. SHOWROOM LOCATIONS: Los Angeles - San Francisco - Seattle - Portland - Spokane - Phoenix

ARIZONA ARCHITECT

MR. PLUS TIP

"Get the tile job one that lives up to your own high standards quality and job-satisfaction.

's worthy of yo

SOUTHERN ARIZONA CHAPTER

Guest column by D. BURR DUBOIS, A.I. A SANTRY FULLER has asked me to write the column for this issue of the Arizona Architect.

Santry Fuller

Now someone said that the best way to write an article about architecture was to get all heated up about something. Well, as near as I can think, I'm not mad about anything or at anybody so this may prove to be a poor column, whether it be about architecture or something else. Yet, it may produce the seed of an idea.

Recently my wife and I were in Mazatlan, Mexico, for a few days. We hadn't been there before, so wanted to see the town which, by the way, is delightful. They have there in lieu of taxis one-horse, one-seated, two-wheeled carts. The driver sits on the right end of the seat, which I presume is stationary and he folds up the rest of the seat with its back-rest neatly folding with it so you can climb in from the rear. Then you stand there sort of crouched while he folds the seat back into place and you then sit down, hoping the thing is firmly in place. It is a most novel and interesting arrangement.

We had unsuspectingly chosen an excellent mode of transportation for a good look at the city, because of its leisurely pace. We were also fortunate in having a most pleasant and well-informed driver. He knew the names of the architects and also engineers for the many new, modern buildings we passed. I wondered how many, if any, of our taxi drivers know the names of the architects of the more recent of our buildings here in Tucson, or in Phoenix.

It suggests an opportunity for a little research on the subject. I wonder if a program of education of taxi drivers could do some good, or should we invite them to an A.I.A. meeting, wine them and dine them well, and get them on our side?

By the way, we had a lovely time in Mazatlan. The officers and members of Southern Arizona Chapter have long been proud of the work that our fellow-director and member, Ed Herreras, has done on the restoration of San Xavier Mission over the last 21 years. Our admiration knows no bounds and we heartily join in this issue's tribute to him.

May, 1958

THE PRESIDENTS' PAGE

CENTRAL ARIZONA CHAPTER



Guest column by JAMES W. ELMORE, A.I.A.

PLANNING - a relatively new profession - seems, happily, about to "inherit the earth." In recent years, city after city has come forth with a plan for shaping its future. Kansas City, Detroit, Fort Worth - these and others have developed delightful pictures of what downtown, suburbia and exurbia might be.

In the Valley of the Sun, too, planning activity has gained momentum. The Chambers of Commerce Metropolitan Planning Committee; the "Planning in Our Valley" meetings sponsored by them with our Chapter and Arizona State; the Phoenix Community Council; the Phoenix Growth Committee - all served to emphasize, during 1956 and '57, the urgency of our need for planning. Now, "Plan for Progress, Inc," and developing joint action of city and county planning departments promise real steps forward.

What will be the end result of our planning? Economic base studies and land use plans can create through word, model and rendering - a vision of the future city. But realization of the dream requires time and money - it requires overcoming inertias and satisfying vested interests - it requires coordination of public and private activity on broad questions and in many details - it requires elimination of smog. noise and smell, utility lines and billboards, and other nuisances. And it requires - good architecture.

Could the Valley win adoption of a superb regional plan and then see it fail in the execution through bad architecture? A look at Pittsburg's "Golden Triangle" or Philadelphia's "Chinese Wall" area suggests that it could. Architectural Forum, in reviewing a number of substantially completed projects of the Urban Renewal Administration, soberly comments: "Architecturally or socially, the results do not match the political ingenuity that made them possible."

We, as architects, must seek to collaborate in every planning activity. And we must accept our prime responsibility in execution of the plan. Unless we can interpret the dreams in architectural terms of warmth and sympathy as well as utility - giving scale and meaning in a satisfying environment - the planning will have been wasted.





In this issue we give you the story of how one of the finest examples of mission architecture on the American continent was preserved and restored.

It is Mission San Xavier del Bac, within nine miles of which the pueblo of Tucson later located in what is now Arizona, U.S.A.

In a special picture essay, and in the words of architects E. D. Herreras, AIA, and Henry O. Jaastad, AIA, we have attempted to convey the significance of this building and the value that lies in its restoration.

"Ed" Herreras' father and grandfather took a keen interest in the missions and worked on them. Ed, himself, considered it the finest kind of birthday present when, on February 26, 1937, he received the call that led to his association with San Xavier's restoration program.

Father Celestine Chinn, O.F.M., whose description of the architecture of San Xavier is printed on these pages, paid tribute to Ed Herreras in these words:

"Mission San Xavier was favored above all other old missions in securing the services of Mr. E. D. Herreras. His work needs no words of commendation, for it will long stand far more eloquently convincing. He surveyed each task not only with the eyes of ability, but with the eyes of love; whatever he did, was done out of admiration and affection for 'an heirloom that belongs to the family, as it were.'

"The love and ability of Mr. E. D. Herreras have achieved a result which places under a debt of gratiinde not only the Franciscan Fathers, but future gencrations of those who are inspired by the romance and beauty of our historic buildings."

May, 1958

The Editor's

PERSPECTIVE

On this page are examples of the art work this mission has inspired. The upper picture is by the artist, Ross Stefan. The original pastel is owned by Edward O. Earl, of San Xavier Materials, Inc., and is reproduced with his kind consent. The lithograph below is by Arthur T. Brown, AIA, whose exceptional artistry in various mediums will become a feature in future issues of Arizona Architect.

The painting inside the mission, referred to by Henry Jaastad, is a study in itself. Much of the decoration was painted by natives who applied the pigment with their fingers.

The "rattlesnake design" is prominent in the ornamentation of the mission, and there are whimsical uses of other forms of animal life in evidence. The Indians felt a real kinship with the snake, and their legend explains that after Ignacio Gaona's death following a fall from the mission, his spirit was turned into a rattlesnake and returned to dwell among the people.

High on opposite sides of the facade are a cat and mouse staring at each other. The natives say that when the cat catches the mouse, the world will end. Thanks to the restoration program, that day will be considerably delayed.

There can be no doubt that the mission has greatly affected the lives of countless persons over its 175 plus years of history. By its complete restoration this influence will long continue.

We fully share the sentiments of Father Celestine, and the admiration of those architects and other citizens in Tucson for *el arquitecto de la restauración de la Misión*, Eleazar D. Herreras, AIA.





C. W. Laing (above, left) gives to Bennie M. Gonzales a \$50 check and the \$500 Gonzales Award for, presentation to Arizona State School of Architecture. Louis D. Loucks (center), senior AS student, has been assigned the first \$150 of the award by school officials. Presentation was made by Modernfold Doors in cooperation with Laing-Garrett.



Winners Announced



Gonzales' winning entry, right, includes an ingenious and attractive use of Modernfold Doors in a master's suite.

You can win too ...

... the praise of your clients and the gratitude of owners ...

... when you specify MODERNFOLD doors - the complete line of folding doors.

"Woodmaster" Doors

Now Modernfold doors are available in wood! Available in walnut, mahogany, oak and birch, 'Woodmaster'' doors are ideal for use in living rooms, dens, family rooms, recreation rooms, on closets, or anywhere that the convenience and space saving advantages of folding doors in handsome wood are desired. They open and close at a touch, rolling on nylon trolleys in an overhead track — no dirt-catching floor track is required. Full 6" wide panels have solid, warp-free particle board cores, with choice veneer surfaces. Tough, opaque, vinyl hinges joint the panels — flex thousands of times without breaking or cracking, by actual test

A complete engineering service is available covering arrangements of MODERNFOLD doors.





The "First Annual" Honor Awards dinner was held at Arizona State May 8. Approximately 100 members and guests attended.

C. M. Deasy, past president of the Southern California Ghapter, gave an entertaining talk that capped a most enjoyable evening.

Taking issue with those who say, "Make no little plans," Deasy said that hundreds of big plans for city development are gathering dust in archives. The small plans are less likely to lose sight of the human beings, "and human beings are what cities are about. Little steps are steps, big programs don't move."

"If we can make cities more livable, we can make cities more lovable. Then cities won't have any more problems," Deasy said.

Honor Awards

Following a gratifying number of entries from the Southern Arizona and Central Arizona Chapters in the awards competition, winners were announced as follows: The Chapter Award in the area of completed work was accepted by James W. Plenart, until recently, designer and supervising architect for Bellante and Clauss, for the firm's Maricopa County office building in Mesa.

Ralph Haver and Associates received an award for their Barrows Furniture Company store in Tucson. Emerson Scholer, AIA, announced the jury's decisions.

Entries in the Awards Competition were received from: Phoenix: Ralph Haver & Associates, Bricker & Busby, Horlbeck & Hickman, Max Kanfman, Edward L. Varney Associates, Lescher & Mahoney, John Sing Tang, Joe B. Wong, and Bellante & Clauss. Tucson: Blanton & Cole, Starkweather & Cain, Carl LeMar John, and Russell Hastings.



May, 1958

CENTRAL CHAPTER HONOR AWARDS



(Upper left, I. to r.) C. M. Deasy, AIA, Los Angeles; Emerson Scholer AIA, Tucson; and Benjamin Goo, Tempe sculptor and industrial de signer, judged entries.

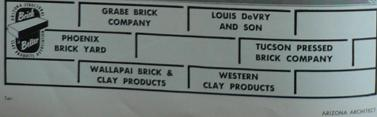
(Lower left) Ralph Haver, AIA, James W. Plenart, and James Elmore. (Above) Student winners (from left) Don Griffen, Shiu Chi Lo, Lance Schwabauer, Bryon G. White, David N. Hunt.

The first annual Weaver and Drover prize, \$100 to enable a student to pursue a special project in architecture of his choice, was given to Lance Schwabauer, sophomore, by Fred Weaver. First annual Central Arizona Chapter, A.I.A. scholarships, \$150 each, for excellence in third and fourth year design, with the work of the entire year considered in the selection were: For third year, Bryon G. White and for fourth year, David N. Hunt. Other student awards, the 8th annual certificates of merit for excellence in design, second and third year, given since 1951, were presented by Dick Britt, 1951 winner, to Don Griffen, sophomore, and Shiu Chi Lo, foreign student from Hong Kong, China.

Bill Laing presented Newcastle Products Company's \$500 to the scholarship fund, Arizona State School of Architecture. \$150 of the fund was presented to Louis D. Loucks, a senior from Winslow, selected by the AS architecture committee. The award was given in the name of B. M. Gonzales, Junior Associate member of the Central Arizona Chapter, A.I.A., and graduate of AS, whose master suite design utilizing Modernfold Doors won first place in the Laing-Garrett-Newcastle Products competition.

James Elmore, master of ceremonies for the awards presentations, announced that the winning entries could be seen in an exhibit at the Phoenix Public Library, Central and McDowell, from May 17-30.





CHAPTER NEWS

CENTRAL ARIZONA CHAPTER

Dr. F. M. Hinkhouse, director of the Phoenix Fine Arts Association, and art historian, will be guest speaker at the June 5th meeting, to be held at the ABC Club, 1425 East Ocotillo Rd., at 6:30 p.m. Dr. Hinkhouse's subject will be 'The Architect's Approach to Art In Architecture.'' There will not be regular meetings of the Chapter in July and August.

SOUTHERN ARIZONA CHAPTER

The May 7 meeting was well attended and rewarding. Guests were representatives of the Southwestern Pine Association and Western Pine Association. Representing the latter group, Don Comstock was principal speaker.

Bill Morris, of Southwest Lumber Mills, also gave an interesting talk on lumber grading.

June Meeting

Next month, in lieu of the regular meeting, members of Southern Arizona Chapter and their wives will have a night out at a local guest ranch. Date, place and time will be announced by mail.



16 mix or match colors in baked-on enamel Birch wood doors and drawer fronts Roller drawers Adjustable shelves Modern "off-the-floor" models, as well as conventional

Use our Free Planning Service. Call us early for details on preliminary plans.

Rinehart & Harris Kitchens 2561 E. Grant Rd. • Phone EA 6-1105 TUCSON, ARIZONA

May, 1958



rchitects and engineers are familiar with concrete terminology. Nevertheless, we believe it is best to begin this series on concrete and testing with the following explanation.

he most commonly used cement for concrete construction is Portland cement. Other kinds include natural cement, aluminate cement, and even asphaltic cement. Portland cement is used to make the common Portland cement concrete.

aymen often refer to Portland cement concrete as "coment". Actually, Portland cement and water make coment paste, the addition of sand makes mortar, the addition of gravel makes Portland cement concrete, commonly willed comente

Next month: Concrete Terminology Continued

ARIZONA TESTING LABORATORIES Member, American Council of Independent Laboratories

PHOENIX . TUCSON . FLAGSTAFF

Now Concrete Has SO MANY USES

From decorative sculptured trim . . . to textured, colored concrete block . . . to pre-stressed structural forms – concrete has become Arizona's most versatile building material. So economical, too. And durable.





as used in the **PRESTRESSED** CONCRETE

WASH BRIDGES

on the Flagstaff-Holbrook Highway. (U. S. Highway 66)

Arizona Highway Department de

signed the Prestressed Concrete used in these fine bridges.

Wallace & Wallace, Contractors nad over-all responsibility for the construction of bridges.

Eddie Givens Contracting Co

Superior Sand & Gravel.

CONCRETE

AL 8-7741

Phoenix

laced the Prestressed Concr

Pre-stressing overcomes the basic weakness of plain concrete's low tensile strength in a manner quite different from reinforced concrete Almost double the conventional multiple conception load-bearing capacity is realized with pre-stressing.

YOUR ADVANTAGES WITH SUPERIOR PRESTRESSED CONCRETE

- Long Spans
 Fire, Blast & Storm Resistance

- Pleasing Appearance
 Versatility in Designs
 Controlled Manufacturing
 Large Savings in Construction
- Low Maintenance Costs
 Proven Standard Products
- . Low Cost



NEW PRODUCTS

By adding wood to aluminum a new concept in aluminum railing design has been conceived by Blumcraft of Pittsburgh. The result is a combination of wood's warmth and elegance and aluminum's structural strength.

A choice of select birch or American walnut trim is available to the architect to relate the railing design to the surrounding decor and color. The wood-trimmed post will be furnished to the metal fabricator in rubbed-satin finish. All of the Blumcraft adjustable features are contained in this post, which can be used with any of the stock handrail shapes.

By making their components available to all metal fabricators. Blumcraft has provided the element of competitive bidding that is required for public projects as well as for private work.

With the advent of the low-cost Tube-line, the architect now has available two price lines of the Blumcraft railings. The manufac-



NEW WOOD-TRIMMED

turer has announced that a survey among fabricators in various parts of the country indicates that Tubeline is in a price range of aluminum pipe railing. Their Deluxe line, because of its labor saving adjustable features, is said to be less costly than a quality custom-built railing.

- ALA -

"The evasion of duty will make a coward of any man because without realizing it he destroys his most precious asset - his respect for himself." - B. CARROLL REECE.

ARIZONA ARCHITECT

EDMON F. JACOUES

Edmon F. Jacques, Associate Member of the Central Arizona Chapter of The American Institute of Architects, died April 19th at his home, 1937 E. Willetta.

Mr. Jacques was born in Detroit, Michigan, and received his architectural degree from the University of Michigan. Before coming to Phoenix in 1947, Mr. Jacques practiced architecture in Michigan, California and Tucson.

He was designer of Faith Evangelical Lutheran Church, Bethel Lutheran, Mount of Olives Lutheran, and Aldersgate Methodist Church. His last work was the recently completed All Faith Chapel at the Arizona Boys Ranch, Queen Creek.

Mr. Jacques is survived by his wife, Dorothy; a son, Edmon R. of Phoenix; and two daughters.

The surest test of the civilization of a people - at least, as sure as any - afforded by mechanical art is to be found in their architecture, which presents so noble a field for the display of the grand and the beautiful, and which, at the same time, is so intimately connected with the essential comforts of life. - William H. Prescott

NELSON - HOLLAND BUILDERS HARDWARE

ARIZONA'S ONLY BUILDERS HARDWARE CO.

When you specify SCHLAGE locks, you benefit from 30 years experience in lock craftmanship dating for Walter Schlage's investion of the modern confidence of the second second second schlage's invited lock. You benefit from schlage's individual strong, tempered cold-rolled steel for lock strong, tempered cold-prosed second second second second second brass, bronze and aluminations are stated bronze finishes preserved with a coating for knobs and escutheons... rich lutarus fatas for knobs and escutheons.... individually to assume smooth haquer applied electrolytically to assume strong installations. Schlage locks group gette second

Schlage locks given extra security extra beauty . . . extra economy.

For Service call on

Vic Nelson, AHC - Cliff Holland, AHC Joe Woolford, AHC

Members of the American Society of Architectural Hardware Consultants

Phone AM 6-8411 • 1205-1207 E. Camelback Phoenix, Arizona



AFTER YEARS OF RESEARCH ...

A heat-repellent roof coating that adds beauty and protection!



FROST CAP VINYL ROOF COATING

The new roof coating perfected by chemists of Deer-O Paints and Chemicals, Ltd., reflects the hot sun rays so effectively that attic temperatures are reduced 15° to 25° Cooling costs in existing homes are cut from 25 to 50%, by actual test. And, in new construction, smaller refrigeration units may be installed to bring about even greater savings.

Unlike ordinary white roof coatings, Frost Cap will not bleed, fade, chalk or crack even when subjected to temperatures as high as 300°F. It can be applied easily to any surface --- masonry, tar, wood, tile, asphalt, asphalt shingles, galvanized metal - even pebble roofs. It forms a tough, water tight coating that lasts for years.



THIRTY YEARS A DRAFTSMAN

(Frank E. Watson, in Florida Architect, describes some more of the "Boys in the Back Room.")

Meticulous Hush, The Quiet One - Really neat He covers the entire drawing with sketch paper, leav. ing open only the few square inches on which he is working. He hates to erase anything and does a lot of drawing on the back of the sheet to avoid messing it up in case he has to make a change. This Drafts man got his early training working in a printer's office putting pieces of tissue paper between calling carde

The Aggressor - This character really bears down - using a 3B pencil. He turns out a real strong black drawing. When told there isn't much useful information on the drawing he invariably retorts, "I know but it sure makes a good print."

The Clock Watcher or Government Man - I have seen this one with his coat on and his hand on the rolled-up plastic board cover ready to slide it down as the clock strikes five. It is amazing the coordination that can be developed over a number of years in exercising this maneuver. He hasn't been late for supper in twenty years.

The Hot Shot - Fresh out of college where he was a big wheel - this boy knows everything - can do everything - clever sketches - right up to date has the latest design cliches at his fingertips - falls asleep every night listening to the Reynold's Aluminum Company's record on the Hi-Fi. Considers the drafting room an interlude until he can take the State Board and open his own office. This boy will go far - we hope!

The Griper - The humidity buckles the sheet - too much tooth to the paper - the mechanical department is stupid - what a lousy building - slave wages nobody tells me anything - those guys up front really must be cleaning up. Now back in Detroit we had ideal working conditions! If anybody knows the whereabouts of this character, we will be glad to pay his fare - one way - back to General Motors.

The Gooferoffer - You have to make allowances. for this necessary evil in all production schedules. Bland, urbane, popular with the Boss' daughter. This guy can make more smoke and less fire than anyone in the office. Recently established a new record of thirty-six consecutive days on the same drawing and never changed a line. Always manages to wangle the schedule sheet.

The Plodder - Works to a schedule - so many hundred lines per day, no matter what the pressure - one speed. He starts methodically in the upper left hand corner of the sheet and working from left to right - he finishes as he goes so that when he reaches the lower right hand corner on goes the title block and he is done. No coffee break - never looks at the World Series - a real square.

but that!!!

The Boss's Son - No! No! Not that - Anything

ARIZONA ARCHITECT



- in three diameters)combine with smaller beveled edges to help you achieve continuous perforated ceiling effects. Available now in 1/2", 1/4", ¾", and 1" thicknesses, in 12" x 12", 12" x 24" or 24" x 24" tiles. Contact your nearest Kaiser Fir-Tex Representative for data bulletins for your files.



May, 1958

KAISER GYPSUM COMPANY, INC.

Kaiser Building - 1924 Broadway, Oakland, California

Eltrar

Tucson's Treasure

By HENRY O. JAASTAD, AIA Former Mayor of Tucson.

In trying to describe the San Xavier Mission one could well begin with the opening lines of a poem written long years ago by one Ildefonsus:

Away towards the glowing South Land Neath a dome of azure hue, Near where Santa Cruz rambles Through the plains 'mid the mountains blue, Majestic amid the hillocks Where the cactus luxuriant grous, Looming up 'gainst the distant mountain Growned with mid-summer snous! Stands the old church of San Xavier, Lifting its towers high. And its cross gleams out to the distance Where the Rockies touch the sky!

The San Xavier Mission is the "White Dove of Arizona" or the "Jewel in the Desert" of the various writers who have tried to describe the beauties of the Mission. However, they all agree that it is "the mission of missions," when you analyze the different features of this beautiful building.

The more you study the San Xavier Mission, the more you find. Which is the reason so many writers have given it up after they got fairly well started.

The hemispherical domes over the intersection of the chapels and the nave, the well-proportioned arches in the octagon walls and the flying buttresses from the corners of the tower walls put San Xavier and The Cabasea Missions in a class by themselves. The combination of these features is not found in the missions of the other states.

Every tourist center has certain features peculiar to that locality. Rome has its St. Peter's Cathedral, the Colosseum and the Forum, Pisa its Leaning Tower, Paris its Notre Dame and Elifel Tower; Germany its Cathedral of Cologue and others; England its Westminister Abbey, etc. And so Tucson has its San Xavier Mission.

The mission, just like the other places mentioned, is visited by thousands of tourists every year and its value to Tucson cannot be measured in dollars and cents.

Just as a prophet is not appreciated in his own home, so this attraction is not fully appreciated by the people of Tucson.

Sixteen

A whole book could be written on the location of the pictures as well as the pulpit and the baptismal fount. The Epistle and Gospel sides of the church as well as the pictures in the chancel and the sanctuary are in every instance located according to the centuries-old traditions of church buildings. This work is a masterpiece in that respect.

Jewel in the Desert

Years ago it was quite fashionable to be married at San Xavier and many of the Tucson Pioneers boast that honor.

It has an attraction that you cannot see elsewhere, athough it was built by Indian workmen who had hardly ever seen a white man before, under the guidance of the Gaona brothers and their assistant, Pedro Bojorquez.

They produced an outstanding building but the design is very much better than the workmanship. The fresco work is fine considering the material they had to work with and the time it was done, but the location of these pictures is the best I have seen anywhere. It is a masterpiece in teaching Christianity by pictures. It takes much study to figure out the true intent of these pictures. To a student of this subject I would recommend Prent Duells' book "Mission Architecture as Exemplified in San Xavier del Bac." It was published by the Arizona Archeological & Historical Society in 1919. That book covers the subject better than any other I know.

This mission, located about 9 miles south of Tucson, is the last of the now existing missions in the so-called Arizona Sonora Chain.

It would be a calamity to let this outstanding building go to ruin. The restoration work that has been started should be kept up whenever needed to keep the building in its present state of repair at all times.

This hope is well-expressed in the closing lines of Ildefonsus' six-page poem describing the different features of this mission:

> Brushed from each shrine and alter The gathering dust and mold, May the daily oblation be offered Which the Prophet has foretold May its broken cross be uplifted And its bells more sweetly chime, ' And its glory remain untarnished Until the ece of time.

> > ARIZONA ARCHITECT

Mission SAN XAVIER del Bac



The "Bells of Christendom" first rang out for the natives of the arid and forbidding Southwest when the Jesuit, Father Eusebio Kino, journeyed there from Mexico in 1691.

Of the 20 missions he founded —and the farthest north his favorite was Bac ("Place where the water appears.") Here the Sobaipuri Indians, later supplanted by Papagos, welcomed the white man, his religion, his livestock, new plants, and the improved way of building he taught with baked mud bricks.

S A



from Spanish territory by royal Spanish decree, the missions were entrusted to the Franciscana, who built the present San Xavier.

Gaona brothers, and their assistant, Pedro Bojorquez, the mission was completed in 1797, after 14 years of building

After the Jesuits were expelled Under the direction of the two

Serious damage to the west tower by lightning in 1937 brought the attention, interest, and devoted services of Eleazar D. Herreras, AIA, to the problems of mission restoration.






Upon the advent of Father Celestine Chinn, O.F.M., as Superior of the Mission in 1949, a dedicated partnership developed with Architect Herreras, with a serious aim to restore all portions of the mission to original and authentic status.

Unrestored, San Xavier could by now have become a hollow shell like nearby Tumacacori. Restored, San Xavier is a living and important spiritual and economic factor – not only for the Indians it has continuously served - but for Tucson and all Arizona.







Despite 160 years of storms, intense heat, marauding Apaches, an earthquake and almost constant use by the devout and the curious. San Xavier stands today an outstanding example of mission architecture.



Digitized and distributed with permission of AIA Arizona by ModernPhoenix.net in 2009







Digitized and distributed with permission of AIA Arizona by ModernPhoenix.net in 2009



Two modest men - a Tucson architect and a Franciscan friar - have for years dedicated their hearts, their minds, and their considerable talents to the restoration of Mission San Xavier del Bac Completion of their dream is now within sight, though preservation must

There are countless others-known and unknown-who must share the credit; notably Bishop Granjon who directed the extensive restoration of 1906-10 which prevented utter decay and made the present restoration possible Then, as now, some contributed valuable supplies; others, as they were able, gave of their hands and their material means. All gave out of love for that which is beautiful, that which is God.





The Architecture of San Xavier

Moorish, Byzantine, Mexican Renaissance

By Rev. Celestine Chinn, O.F.M. (From booklet copyright 1951. Reprinted by permission.)

Authorities acclaim San Xavier the finest example of mission architecture in the United States. The term, Mission Architecture, can be defined as the Spanish Colonial style of Mexico modified by local exigencies of material and labor, and further adapted to the artistic background, aptitude and craftsmanship of the artisans in each particular region to which the style was transplanted.

Although the Moorish and Byzantine influences are the first to make themselves felt, the architecture of San Xavier is imediately derived from the late Renaissance of Mexico.

The church shows elements of all the stages of development, excepting Gothic, through which ecclesiastical architecture passed in the West, particularly in Spain. With these are mingled various

CRITÍQUE

EDITOR, ARIZONA ARCHITECT:

Regarding the suggested cover design, submitted by Mr. Martinson (March), the philosophy of which is "that the cover for our magazine reflects not the ever changing present but the factor of the classics which is constant.

Perhaps it would be a good thing to remember that the present is past already, and soon it will be the far distant past - soon the remnants of our great culture will be excavated, and what will our successors find? A composite Roman column - the elegant designation for a mixture of the beautiful and simple Greek Ionic and Corinthian, gingered up a little by the imitative Romans. Then we reproduce it by a camera and sot it as a symbol on our Art magazine - a counterfeit of a counterfeit. We should be able to produce something of our own. The art of our age expresses us, and nothing else, if we be true to ourselves.

"Economic considerations" are frequently advanced as an excuse for our unbeautiful structures and the chaotic state of our cities. "Economic considerations" are referred to as a measure of national scale and importance, while in reality it usually means vested

May, 1958



architectural and decorative features from the East, which from an early date permeated every style that arose in Spain. From the standpoint of construction, the use of brick throughout and the pendentives as supports for the dome and vaults are Byzantine in origin, while the high arches and flat vaults are to be traced to the Morrish influence.

In the field of ornamentation, the whimsical treatment of vaults and windows as decorative elements and the wealth of arabesques stem from the style of the Moor; whereas, the simulated patterned marble effects, the glitter of gold, and the frescoes savor of the lavish display and royal splendor of Byzantium. All these diverse elements are fused into a design so closely unified and delightfully harmonious, that it is almost impossible to point out where one style begins and another ends.

interests of an individual or of a small group who are unconcerned whether their project will be detrimental to the majority of people, unconcerned whether they will gain at the expense of our children's fair share of clean air and sunshine.

Even if it were a question of a sudden influx of masses of people into a country unprepared for them and faced with the necessity of rapid provision of housing, hospitals, schools, etc., there is no justification for the ugliness of the buildings erected. Just as it takes no more time to utter a beautiful word than it takes to utter an ugly one, architecure conceived by a fine mind, will have a fine quality in it.

BRONISLAWA Y. NOYE

The Photographs

All feature photographs in this issue were taken by Phil Stritt, except the following.:

Page 9, upper left and right, Arizona State College, Tempe. Canter Section: Page C, center panel, construction views, Byron Ivancavich; top right, Arizona Pioneer, Historical So-clery, Page E, from color plates of Jahn-Tybe Printing Cam-pany. Page F, Inewer left, Pion Ivancevich; lower center, "Western Ways". Pane P2: Journ Light: Advisor Pinange Michael Society.

Page 27, lower right, Arizona Pioneers Historical Society Page 31, left, Arizona Pioneers Historical Society; ottom, Byron Ivancovich.

Page 35, Arizona Pioneers Historical Society

Page 37, left, Arizona Pioneers Historical Society

Twenty-five



Problems of Restoration

By E. D. HERRERAS, A I.A. (Chairman, Committee on Preservation of Historic Buildings, Southern Arizona Chapter)

Very few of us have given thought to the problems that had to be overcome by the Conquistadores as they journeyed through from Pimeria Baja to Pimeria Alta, Matters of food, water and intense heat were serious. If they happened to run across any human beings, they would probably have been unfriendly; and they would have spoken a strange language.

To make matters more complex, the Conquistadores had to build. Build a place of abode and then a house of worship. This was something! They could not telephone a contractor and ask him to build them a structure yea by yea by yea. They had to do it themselves. This was the original "Do It Yourself" business, only you had nothing to do it with! You had to have some sort of an idea or plan. Alas, no blueprints!

After the idea, came the necessity for materials timber, masonry units, mortars and so forth. They had no Sweet's catalogue nor any other kind of gismo where they could pick out their pet items to order. They had nothing but Mother Nature and her resources: scant ones at that. But there she was, big as all outdoors.

So el Señor Carpintero or el Albañíl would scout around and try to find the wherewithal to make





Herreras, Father Celestin

things. Give the boys credit. They made lots of wonderful things out of nothing. Try it sometime and you will have fun. For instance, can you make a natural mortar that will compare very favorably with our modern cement mortar? Or try roofing a building with a guaranteed or bonded roof to last at least twenty years. Our boys built a roof that, according to the records, was done in 1797. That is some one hundred sixty years and it is still standing as weatherproof covering for the "White Dove of the Desert." Roof, sumps and downspouts are all made of masonry and mortar. I could go on and on citing the numerous wonders of construction and "know-how" that these humble soldiers of the cross accomplished with untrained labor and natural resources.

According to Fr. Celestine Chinn, Superior at the

"In 1859, the territory of Arizona was annexed to the diocese of Santa Fe, New Mexico. Shortly therevisited del Bac and made important and much needed

Left: Roof, sumps and downspouts are of masonry and mortar. Cactus juice in white-wash proved better than casein glue. Below: The Granjon Gate, built about 1908, as seen before present restoration





Phone: MAin 2-8857 4445 North First Avenue TUCSON, ARIZONA

501 W. Congress 4001 E. Speedway

TUCSON



The Trinity Presbyterian Church, Tucson, Arizona

ARIZONA ARCHITECT

OUR ALUMINUM AND STEEL SLIDING DOORS HAVE BEEN CHOSEN BY ARCHITECTS FOR PROMINENT CHURCH EDI-FICES THROUGHOUT THE UNITED STATES AND CANADA

Tucson Plant 2347 E. Aviation Highway Tucson, Arizona

BELLEVUE METAL PRODUCTS COMPANY Los Angeles, Calif. Tucson, Arizona

repairs." This is the first known repair to the mission. The second and best known restoration, due to its thoroughness, was that done by the Right Reverend Henri Granjon, Bishop of Tucson in 1906-1910.

In 1937 the writer was called by the then padre in charge of the mission, Rev. Julian Giradot, O.F.M. Lightning had struck the west tower, demolishing most of the tower lantern and heavily damaging the upper portions of the tower proper. The padre wanted to know first of all if a scaffold could be built to work from. Next, he wanted to know if the tower and the lantern could be repaired. Some "experts" had suggested several bands of exposed iron to hold the drum and dome with some iron rods running hither and yon to further assure the stability of the upper drum of the tower.

The matter was studied and the answer was in the affirmative. Yes, the scaffolding could be built with some stored material that had been donated by local businessmen. The lantern could be restored in its entirety and the rest of the tower made safe and sound by replacing the damaged burnt adobe with local brick and cement mortar. After proper curing, the whole could be plastered and made to look as though nothing had ever happened.

The first step was the erection of a proper scaffold at the uppermost floor of the tower. When completed, careful measurements were made of the existing por-


tion of the lantern. This was no easy task due to the high winds. Full size drawings and details were made to work from. Next, to get someone to act as foreman who could read plans and have knowledge of an adobero or albañil and at the same time be able to get along with the local Papago Indians. Fortunately, a Tucson carpenter and Jack-of-all-trades was found. Chino Romero took charge and did himself proud in keeping his laborers happy and willing to work.

In order to prevent the recurrence of lightning damage, it was decided to install lightning rods and arresters on the towers, but they had to be placed as inconspicuously as possible. This was done successfully. In digging for the "ground" of the cable from the west tower, workmen uncovered human bones. There was no way of identifying the remains.

The elements and time had worked havoc on the facade of the mission, especially the ten ornate columns. At this time there remained only the two upper short columns and one lower column at the west side of the front. This column was indeed in bad shape. Through the good offices of a couple of public-spirited citizens, an attempt was made to preserve these relics by using a method of "embalming" or a sort of plastic covering of the column. For several months this was the topic of conversation among the "missionites." Nothing ever resulted from this project and the matter was forgotten.









Left: Time and the elements were taking their toll before restoration. Note missing columns. Right, top The facade now, Below: Units of a cast column before installation.

WORKMANSHIP

REQUIRING REASONABLE WORKMANSHIP in all construction is good public policy. Regulations of this office governing contractors licensed by the state require that:

Sec. VI. All work must be done in workmanship manner. Fallure to perform in workmanship manner may subject the licensee to suspension or revocation of his license after due notice and hearing. In order to determine what shall constitute workmanship

In order to determine what shall constitute workmanship the following minimum stundards are bereby adopted:
I. In all residential new construction or remodeling the minimum standards shall be in accordance with the terms of the Minimum Property Requirements (M. P. R.) of the Federal HOSING Administration (F. H. A.) in effect as of December 1, 1957, as they pertain to construction and not to matters of design and site development.
2. In all commercial new construction or remodeling the minimum building requirements as set for the minimum building requirements as set for the minimum building requirements as set for the design and site development, except any portions of said code relating to plumbing, electrical or mechanical refrigeration work shall not be included. Plumbing, lectical and mechanical refrigeration work shall not be included.

Jows: a PLUMBING – In all commercial new construction or remodeling the minimum standards in the plumbing field shall be in accordance with the terms of the 1935 Edition of the Western Plumbing Officials Uniform Humbing Code of the Western Plumbing Officials Ai-

b. ELECTRICAL – In all commercial new construction or remodeling the minimum standards in the electrical field shall be in accordance with the terms of the 1956 Edition of the National Electric Code of the National

field shall be in accordance with the terms of the 1500 Edition of the National Electric Code of the National Fire Protection Association.
MECHANICAL REFITCIERATION - In all commersion and the standard standard

The staff of the Registrar of Contractors is prepared and ready to assist in any cases where performance or workmanship may be in question.

REGISTRAR OF CONTRACTORS - STATE OF ARIZONA IBI8 West Adams Street • Phone Alpine 2-2381 • Phoenix

May, 1958



At last!

the acclimated kitchen cabinet made espe cially for Arizonal Fully guaranteed for maximum stability

See these Bonus Features:

- · Hollow core doors · Hollow core adjustable shelves
- · Hallow core sides
- · Kralastic rollers on steel guides
- · Hidden dove-tailed drawers · Select white birch
- · Lifetime interiors
- · No nail or screwholes exposed
- . Two-way adjustable pivot hinger · Bar top hot lacquer finish

eous representatives will help you plan to your most exacting desires in Modern, Contemporary, Provincial, or Ranch design.

brandom kitchens

Phoenix Distributor: Central Sales Co. 305 E. Indian School Rd. CR 4-0060 **Tucson Distributor:** Grabe Electric Co. 26 E. Congress MAin 3-0514

Made in Arizona from native materials! But time brings progress. UNION GYPSUM'S precise modular, physical and chemical controls and scientific know-how assure you maximum quality, economy and enduring value ...



Again the matter of preserving and restoring the remaining columns came up and this time, George Chambers enlisted the interest and service of Mr. Harry W. Harpham of the Tucson Warehouse & Transfer Company of Tucson. After studying ways and means of doing the job, he finally evolved the idea of wrapping the lower column with cotton and binding over it with burlap to a thickness which thereafter was encased with plaster of Paris and fibre, a job not unlike a plaster cast. Then some more fibre and plaster to make sure and finally the touchy matter of removing the column from its moorings. This took some doing. After removal, the column was further protected by a wood crate and strapped with light steel bands and the crate was stored in the mission for a period of ten years.

In August, 1949, a new supervisor came to the mission. This man was to spark-plug the restoration and finally complete it to its present status. He is a man small in stature but a giant in vim, vigor and enthusiasm plus his knowledge of mission history and architecture. This human dynamo again called for assistance. After a short conference, it was decided to go ahead and restore as authentically as possible in every respect.


We had a hard time finding the proper material. First came securing a large amount of long mesquite


lumbe

May, 1958

timber. Every yard of the city was checked to try and find the mesquite vigas. All contractors' yards were gone over with a fine-tooth comb; any and all buildings that were to be demolished or in the process of demolition were checked and inspected in hopes of finding the precious item. In the meantime research was started in order to find out the proper design of the parts to be reproduced. Old photos and sketches by old time artists were studied and blown up for details and observation.

Hewn logs from native mesquite tree, cut in dormancy, are extremely hard and have resisted 160 years of wear. Clay tile replaces original adobe and subse-quent wood flooring.





FOR SCHOOLS, OFFICES AND FINER HOMES Glen-Mar offers the Glen-Cor INSTITUTIONAL HOLLOW CORE DOOR



Lighter in weight than solid core doors yet heavier and sturdier by far than the standard residential kind, GLEN-COR doors are "casy on the hinges" and are built to withstand the extra abuses of school and commercial traffic. Core design is such that adequate blockage is located where needed for the installation of all types of hardware, opening and closing devices.

IT'S THE CORE THAT COUNTS

ARIZONA ARCHITECT

Glen-Mar Door Manufacturing Co. 1310 North 21st Ave. - Phoenix, Arizona



Finally came the design and detailing of the balusters, bolsters and other items. To save time, the crated column was sent to Los Angeles, California, to the J. S. Watkins' studio, in order to try and reproduce the missing facade columns by making a mould and casting it of artificial stone. Fortunately Mr. Watkins, who is well-versed in Spanish and Mission architecture, was commissioned to do the job. He successfully completed the columns and delivered them for crection. We were then confronted with the task of finding

We were then controlted with the task of inding a mason and a carpenter of the old school who could execute the work. Men of skill and patience were available; their work reflects their efforts and love for the old mission.

Conditions around the mission are different than the ordinary environment. It is in the wide open spaces, mine miles south from the City of Tucson. The elements are more intense – the sun feels hotter and the winds are stronger. The materials have to be cured with care and the work seems to take longer. One can imagine what it could have been during the eighteenth century.

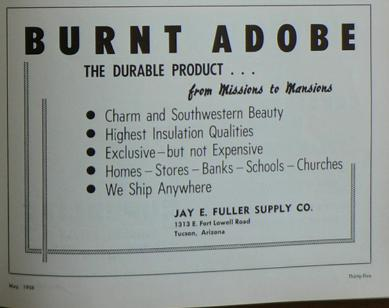
The interior electrical illumination had to be done as inconspicuously as possible and without marring the wall paintings. The results were more than pleasing. The old wooden floor, placed over original dirt and adobe tiles, was removed and a new quarry tile flooring, rectangular in shape, was installed.



Builder Pedro Bojorquez "autographed" his handiwork on the sacristy door in 1797. Crude lion heads of the Ganjon restoration have been replaced with earlierperiod scrolls. Cracked mud finials are now repaired.

Curiously enough, this change made the acoustics better due to the reflecting qualities of the tile and the great heights, broken by wide, massive cornices of the interior. A little cleaning and retouching of some of the walls was done. Otherwise, the interior remains as originally executed.

The exterior was white-washed with a special limewater and cactus juice. The latter ingredient proved better than caseine glue. The ornate portion of the gabled facade was gone over with a wash made of



earth and water, restoring the original color. By the repairs. When this is completed, the restoration chance, one of the plasterers discovered a deposit will have been fully accomplished. of this peculiar clayey earth. The decoration of the We now hand this beautiful and best example of "Made triangular frieze was freshened. The entire roof and Mission Architecture in the North American Condomes were treated with a waterproof liquid. tinent to future generations to admire and revere. On December 31, 1954, the restoration and rehabilitation was considered as complete, and for all to practical purposes the Mission and Mortuary Chapel AIR COOLED are finished. There now remains the task of restoring REFRIGERATED the Old Convent and storage rooms. This work has Beat already started and Fr. Celestine is busy looking after ent the AIR CONDITIONING Desert "Heat" DESERT BUILT . DESERT TESTED . DESERT PROVEN Continental Manufacturing Co. - 712 So. 23rd Ave., Phoenix, Arizona SUPERLIT C. W. Cole REAUTY and FIRESAFE CONSIDER.... INSULATED THE FACTS-LOW UPKEEP RESALE VALUE McPhilben "PLAN FOR THE FUTURE" Magni-Flood When you think of building Think of SUPERLITE Rambusch And, when you think of building Consult your Architect or Contractor. WM. BENNDORF COMPANY BUILDERS SUPPLY Co. 4012 N. Central Phoenix, Arizona AM 5-4755 221 East Camelback Road, Phoenix, Arizona Thirty-six ARIZONA ARCHITECT May, 1958

Amplex

Day-Brite General

Gill

Gotham

Gruber

Kim

Kirlin

Major

Multi

Vickers

Thirty-seven

IN THE BOOK WORLD

"Buildings For Industry," an Architectural Record Book, (F. W. Dodge Corporation, \$9.75) Reviewed by Robert T. Cox, A.I.A.

This collection of articles which have appeared from time to time in the Record presents a crosssection sampling of the buildings which house the amazing expansion of U.S. industry during the past decade. Obvious, too, is the considerable decentralization that has occurred in the same period.

The articles have been lifted from the magazine and reprinted in this volume without any significant change that I can discover. This is perhaps the greatest shortcoming of the book. While some of the projects are thoroughly covered with both text and graphic presentation, others are represented with but meager text and a few photographs. Making comparisons between buildings is all but impossible. The editors have organized the projects into six types of industrial building, which range from warehouses and utilities buildings, through the gamut of manufacturing from haby food to heliocopter plants.

Perhaps the greatest value to be realized in seeing these buildings shown together in one volume is the net effect of the group as a whole. There is a remarkable similarity of structural and architectural concept in the greater portion of them. This is so obvious that one might think a formula with but a few variables had been used to design them. In view of the fact that the buildings shown represent more advanced design, it is surprising that there is not greater use of structural forms that have made themselves so evident in recent buildings of other types. The repetitive bays in most industrial buildings would lend to this type of treatment particularly in the roof

Generally, it appears that industrial buildings represent a fertile field for intelligent and imaginative design. - 414 -

The following are among those books which may be of special interest to readers of Arizona Architect. They may be ordered from Architect's Book & Magazine Service.

FRANK LLOYD WRICHT TO 1910 by Grant Manson, with a foreword by Henry-Russell Hitchcock. 250 illustrations, plans and photos 814 x 1014, 256 pages. \$10.00.

LeCORBUSIER 1946-1952. \$12.50.

LeCORBUSIER - 1952-1956. Ready soon.

LIFE AND HUMAN HABITAT by Neutra. Illustrations and sketches of the American homes which Richard Neutra has built, accompanied by excerpts from his essays explaining his theories of architecture 317 pages, illustrated, diagrams. Single copy \$17.50

WREN AND HIS PLACE IN EUROPEAN ARCHI. TECTURE by Sekler. Traces the evolution of Wren's philosophy and artistic practice, making use of much illustrative material, including the drawings by Wren discovered in 1951. 297 pages. (7 page bibl. and footnotes) illus., diagrams. \$12.00.

THE JAPANESE HOUSE AND GARDEN by Yoshida, Domestic architecture of Japan. Over 300 illustrations. 204 pages (bibl.) \$12.50.

ARCHITECTS' HOMES by Robert Winkler. 44 er. amples of architects' houses from 13 different countries. Each house is presented on 4 to 6 pages with photographs, sketches and ground plans. 224 pages. 9 x 1134, 500 sketches, photographs, and plans. \$10.00.

THE WORKS OF OSCAR NIEMEYER by Stamo Papadaki. The man who changed the face of South America has influenced the architecture of the rest of the world, too. This book traces the progress of Mr. Niemeyer's architecture from 1937 to 1950, 240 pages, 500 illustrations. \$10.00.

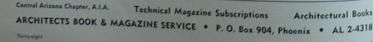
OSCAR NIEMEYER: WORKS IN PROGRESS by Stamo Papadaki. This volume covers the period from 1950 to 1956. 192 pages, 400 illustrations. \$10.00.

WALTER GROPIUS: WORK AND TEAMWORK by S. Giedion. Appreciations by Mies Van Der Rohe and Le Corbusier. Designer, teacher, and leader in the field of architecture, Walter Gropius has been a vigorous force from the early days of the Bauhaus, a force felt both in Europe and in America. 256 pages, 325 illustrations. \$5.00.

MIES VAN DER ROHE by Hilberseimer. Mis style, use of material, structure, space, development and creation of steel architecture. Detailed descriptions of various types of buildings in Europe and the United States. 199 pages, illustrated. \$9.75.


SCOPE OF TOTAL ARCHITECTURE by Gropius. 207 pages, illustrated, diagrams. \$3.50.

GUIDE TO WESTERN ARCHITECTURE by John Gloag. The story of man's structural achievements. His first structural inventions - two upright posts supporting a horizontal member - and the arch. The author has included an appendix containing over two-bundred principal architects - from the Seventh Century B.C. to the Nineteenth Century A.D. categorized by period with brief notes on their works. \$12.50.



Architectural Books

ARIZONA ARCHITECT



Four hundred and six

completely assembled units of Apco Window Wall were used in the construction of Kinkaid Preparatory School in Houston. Vertical sliding vents were used to eliminate obstructions at passage level. Insulated sandwich panels, finished in parcelainized steel were used throughout Manufacture, installation and glazing furnished by Apco-Rubin.

Architect: Lloyd and Morgan, AIA

"Window Wall units furnished by Apco-Rubin satisfied our design and ventilation requirements completely. We found units to be of uniform high quality in manufacture!

Contractor: Linbeck Construction Corp.

"We found Apco Window Wall easy to install and suited perfectly for window wall construction as exemplified by the Kinkaid School



State Distributors: HASKELL HOMAS, NC. Phoenix Manufactured by apco DIVISION OF TUSCO CORPORATION rubin 1901 Franklin